





About us

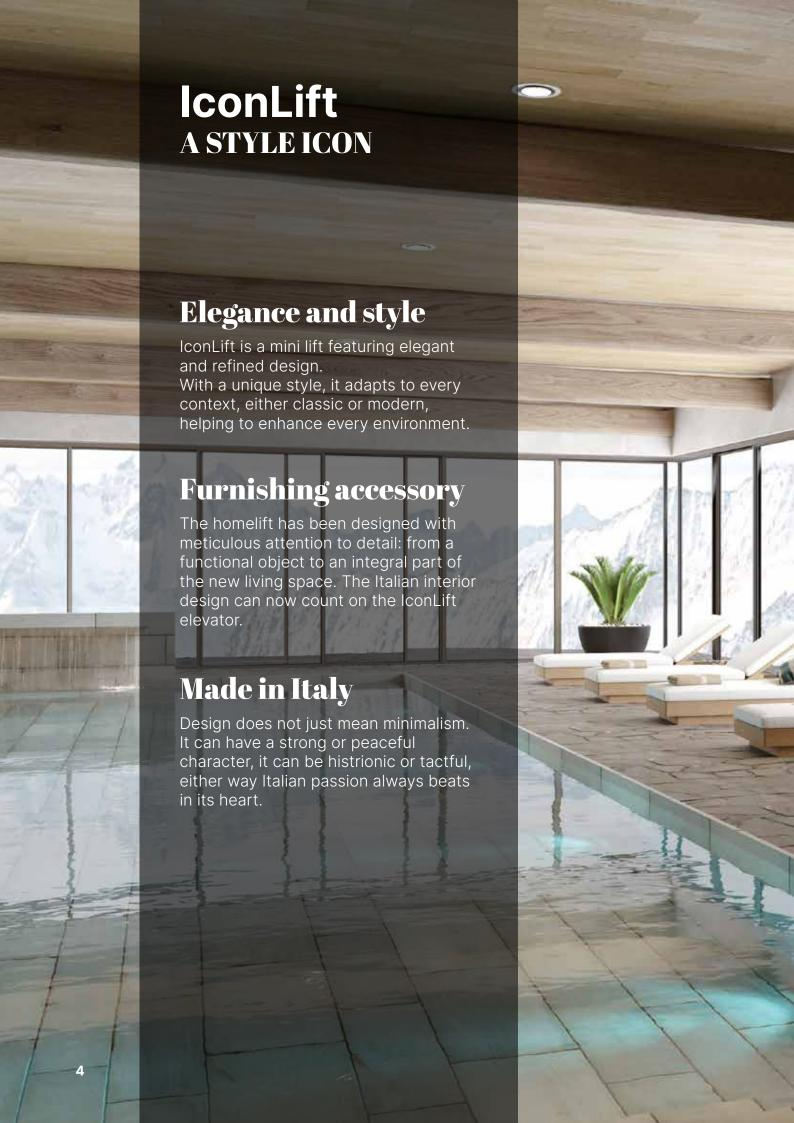
LiftingItalia is a company that employs professionals with very long experience in the vertical transport sector. It specializes in the design and production of homelifts to overcome height differences of up to 20 meters. Our homelifts are sold in 50 countries worldwide!

Made in Italy

What distinguishes us and makes us unique in the vertical mobility industry is the Italian style, combined with a focus on quality that comes from our history as a skilled craft company. LiftingItalia homelifts are functional and comfortable and allow you to move easily, in perfect autonomy and with the class that characterizes the Italian style.

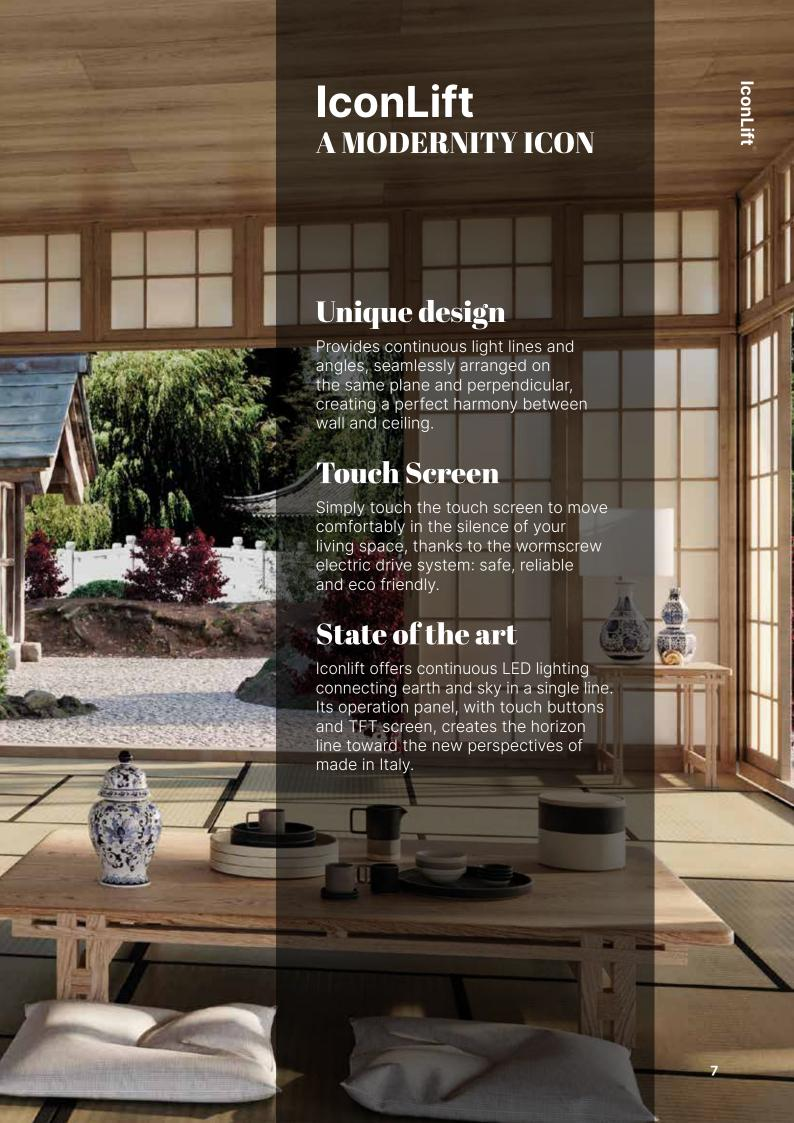
LiftingItalia and AreaLift

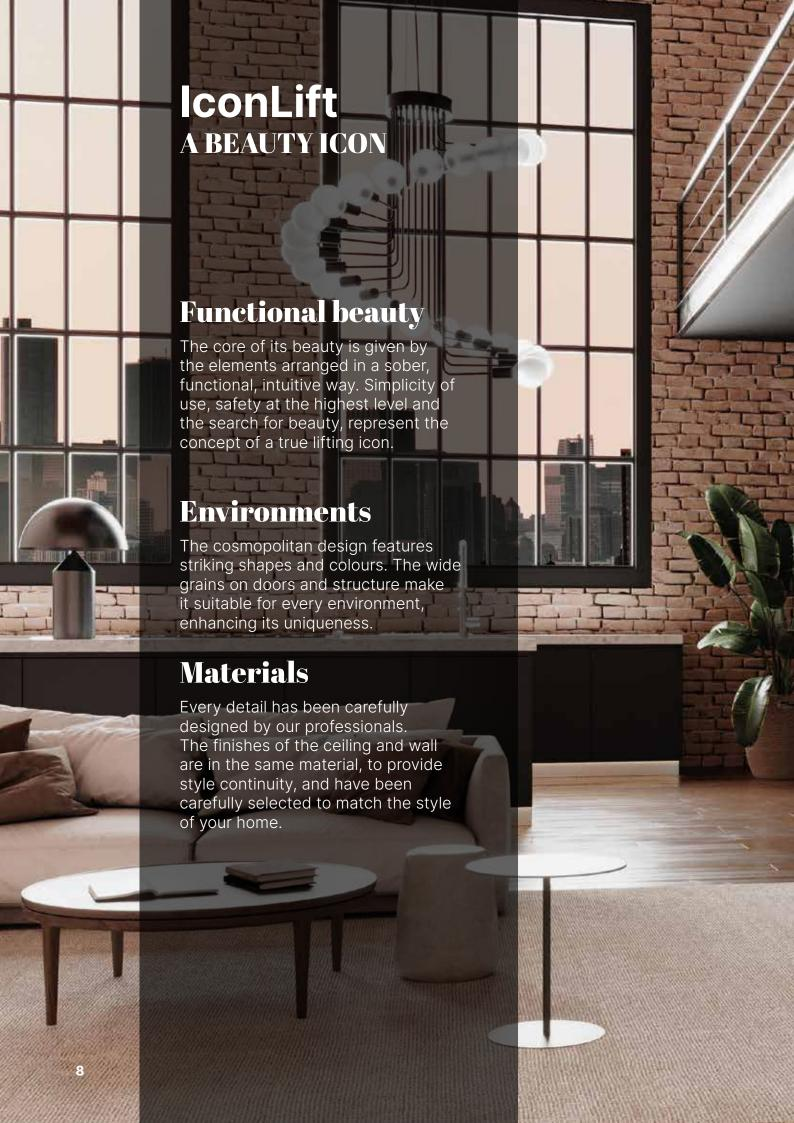
The Group consists of two sister companies working in perfect synergy, completing each other. LiftingItalia, the parent company founded in 2003, today specializes in the production of top of the range homelifts. AreaLift, founded in 2006, specializes in accessibility and vertical mobility.













lconLift A way of life

Small lifts for homes

Our homelifts find their natural location in homes, allowing you to fully live the domestic environments. IconLift requires a **minimal space** to be placed between the home walls, where it is possible to make use of every centimetre thanks to the **custo-mizable dimensions** with a step of 50 mm.

Landing doors

IconLift platforms lifts are provided with standard hinged glazed doors that guarantee style, maximum transparency, excellent visibility, and high safety. Elevator entrances can be single, opposite, or adjacent; compatible with your needs.

Mini elevators for indoor use

IconLift elevators are designed specifically for the interior of your home: minimally invasive structures, large use of glazed surfaces to ensure transparency and brightness.

Safety

IconLift provides maximum operational safety because all its devices comply with regulations. The wide range of equipment includes:

- Emergency button
- · Overload sensor
- Auto dialer
- Alarm signal
- Open door and lock check
- Emergency light
- Perimeter proximity edges
- Automatic descent to the landing in case of blackout
- Emergency buttons integrated into the panel.

You will no longer be afraid to get trapped in the elevator car.



Not only stylish features

The features that make lconLift unique are **LED lighting** with continuous **RGB light strip** and same finishes of the wall and car ceiling to make it a single piece.



Easy to install

It does not require masonry and can be installed directly on the floor or with a 50 mm pit. It will take just a few days for the lift to operate.





Minimal footprint

The MRL (Machine Room Less) technology and the design features make lconLift the ideal solution to combine comfort and limited space, thanks to the small size of the structure and the optimized use of the available surface.

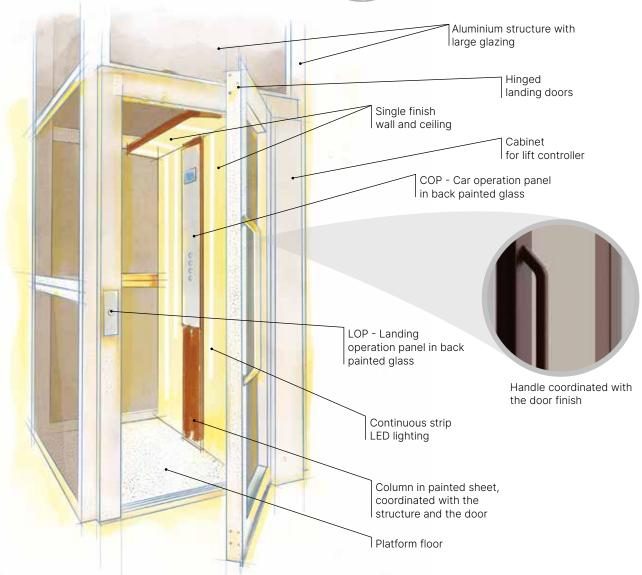
Glazed structure

IconLift is equipped with **an aluminium structure** as standard. This element has been carefully designed and is proposed in a silver anodized or painted finish, using a wide range of colours. A solution enhanced by the choice of smoked glass.

Technology

IconLift is operated by means of floor call through the **operation panel** in the exclusively **touch** version, or through the **car controls**. These can be either touch controls (EEU) or mechanical controls (EU). In addition, the operation panel features a large **TFT display** with HD colour graphics. The technology of this homelift features a revolutionary **UDEC controller**. Finally, the wormscrew electric drive system ensures reliability, durability, smooth and quiet motions, without forgetting the environmentfriendly approach.

lconLift Outfittings



Ceiling and lighting



Continuous strip LED lighting between ceiling and wall. Ceiling finish: same as wall finish in HPL laminate as catalogue RAL. Touch push buttons (available for extra European countries).

lconLift Outfittings

Car operation panel - COP

Full height column with operation panel in back painted glass.

Standard configuration:


- Mechanical or touch push buttons
- Overload
- Alarm button
- Stop switch
- Emergency light
- Auto dialer

Landing operation panel - LOP

Back painted glass plate with touch button.













IconLift Finishing and Paint

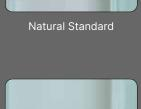
Structure - Walls - Doors



CRINCKLED

Glass






Acid Etched


ar adigmos em, um m aid en na communit un roldent, sum musikum




Natural Milky White



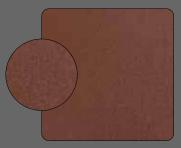
Smoke Grey



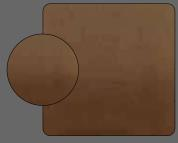
Smoke Bronze




Bronze Stopsol



Blasted Copper Copper

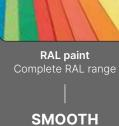


BRONZE - Y540NE3 Metallized bronze




GOLD - K500Y08 Metallized gold








ANTIQUE RUST
Corten



RAL 8019 Grey brown



RAL 7016 Anthracite grey



RAL 9005 Jet black

CRINCKLED

lconLift Finishes

Floors





lconLift Finishes

Platform walls and ceiling



2904 White Ice - Polaris



1385 Vertical Texture
White Ash



2910 Light Grey - Polaris



410 White ice



1381 Horizontal Texture Transversal Oak



558



2902 Black - Polaris



414 Sand



1389 Vertical Texture Noce Iseo



557 Ostun



868 Medium grey



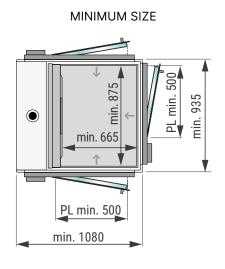
421 Ostuni

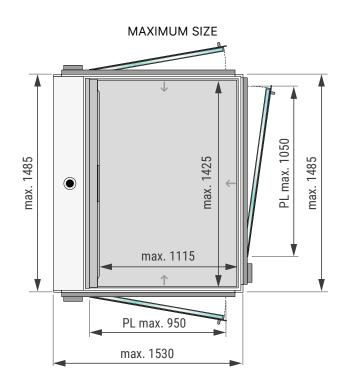
IconLift Technical Data Sheet

Load	400 kg max / 5 persons max
Travel	13 m max
Entrances	single, opposites, adjacents
Stops	up to 5 (in-line)
Speed	0,15 m/sec
Control	automatic and hold to run
Noise level	48 dB max
Headroom	2300 mm min.
Pit	50 mm
Power Supply	Single phase 230 vac – 50/60 HZ
Rated power	2.2 kW
Corrente assorbita	10A max
Control panel	in a cabinet integrated in the frame on the bottom floor
Safety systems	perimeter mechanical edges
	emergency stop button
	alarm button
	overload sensors
	automatic emergency descent
Reference standard	D.M. 2006/42/CE – EN81.41
LIFT SHAFT	
Aluminium structure SHELL model	anodized silver or painted
Structure infill	choice of glass
FULL HEIGHT WALL	
Wall and celing finishes	HPL laminate range
Lighting	continuous strips LED
Platform height	2100 mm
Customizable dimensions	50 mm step
LANDING DOORS	
Hinged landing doors LINE model	aluminium anodized silver or painted
DRIVE	
Traction	electrical screw driven

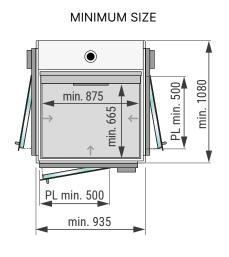
IconLift Technical Data Sheet

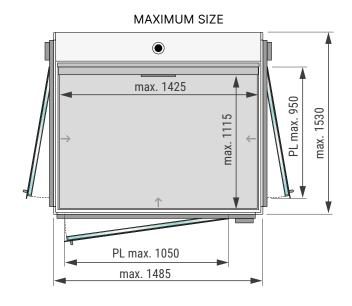
VIEW WITH SIDE MECHANICS (right or left)





VIEW WITH OPPOSITE MECHANICS





THE 50 MM STEP ALLOWS TO CUSTOMIZE UP TO 120 POSSIBLE PLATFORM DIMENSIONS.

IconLift®



LIFTING ITALIA S.r.l. Via Caduti del Lavoro, 16 3058 Bogolese di Sorbolo (Parma Tel. 0521 695311 www.liftingitalia.com













